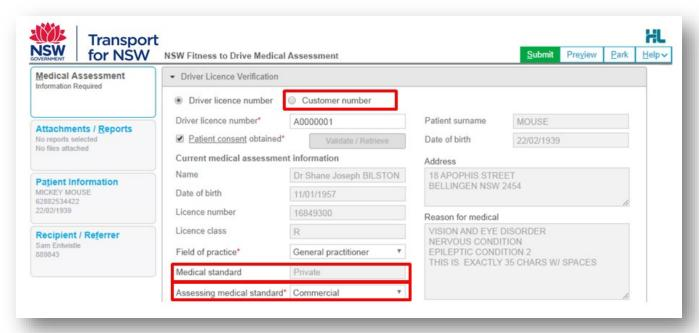
Changes to the TfNSW online medical forms.

NSW Fitness to Drive Medical Assessment

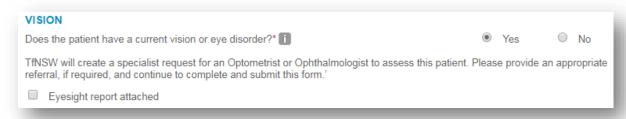
For use primarily by **General Practitioners** when completing patient's requested periodic medical review or to inform Licence Review Unit of any changes to a patient's medical condition/s.

Changes include:

- Doctor can submit a medical assessment for a customer without a NSW driver licence (customer number)
- The form will advise if the customer is a commercial driver (Medical standard)
- Will allow doctor to change the medical standards applicable (Assessing medical standard)



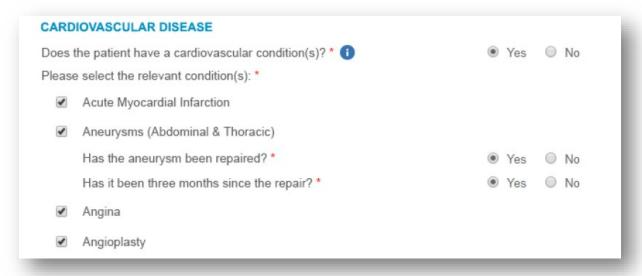
Clearer instructions regarding the vision section



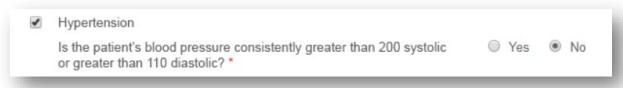
Diabetes controlled by diet will be included in the private form.



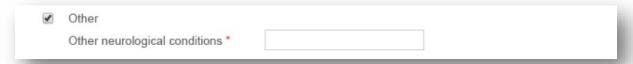
 Questions related to medical conditions will now display closer to the relevant medical condition



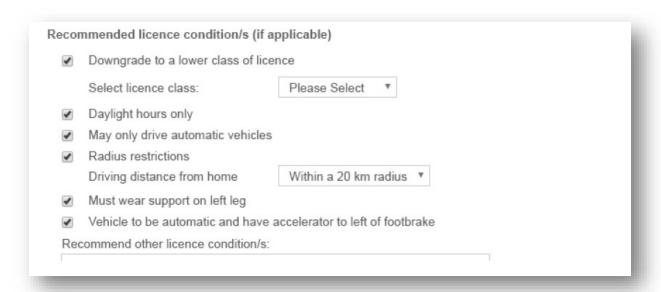
- Additional medical conditions have been included on the form which were previously omitted e.g. Hypertension



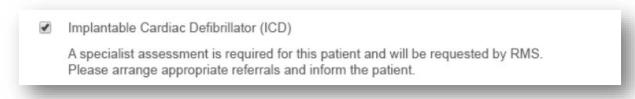
 Ability to select 'Other' and provide written description of medical condition if no applicable value presented



- Displays current licensing conditions
- Allow doctor to deselect licensing conditions



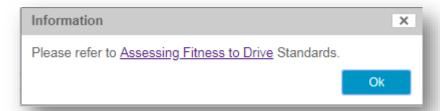
 Prompts to the doctor to provide the customer with a referral when a specialist assessment will be requested by TfNSW based on the AFTD Standards



- Treatment history pre-populate to streamline form completion

TREATMENT HISTORY			
First visit?			
When did you first treat the patient? *	Jan ▼	YYYY	
When did you first attend this practice?*	Jan ▼	YYYY	

Assessing Fitness to Drive links now direct doctors to the appropriate section of the standard





Medical Condition Notification

For use by **any Medical Practitioner** to inform Licence Review Unit of any changes to a patient's medical condition/s, primarily when you have not obtained customer consent.

Changes include (see screen shots above):

- Clearer instructions regarding the vision section
- Diabetes controlled by diet will be included in the private form.
- Questions related to medical conditions will now display closer to the relevant medical condition
- Additional medical conditions have been included on the form which were previously omitted e.g. Hypertension
- Ability to select 'Other' and provide written description of medical condition if no applicable value presented

Vision of Eye Disorder Medical Assessment

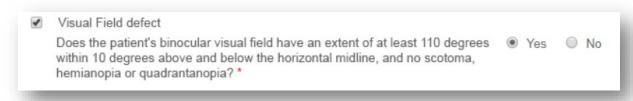
For used by an **Optometrist and Ophthalmologist** when a customer has been requested to undertake an eye examination or to inform Licence Review Unit of any changes to a patient's medical condition/s.

Changes include:

- Uncorrected vision will no longer be mandatory



- A visual field check box will be included



- Additional vision and eye conditions added that were missing e.g. keratoconus



- Ability to select 'Other' and provide written description of medical condition if no applicable value presented

•	Other	
	Other vision condition *	

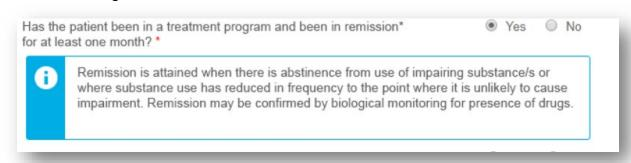
Specialist Medical Assessment

For use by **any Medical Specialist** when a customer has been requested to undertake a Specialist review or to inform Licence Review Unit of any changes to a patient's medical condition/s.

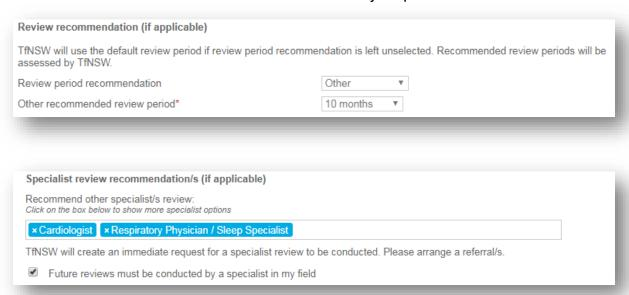
The Specialist Assessment forms will display questions relevant to the practitioner type. These will be derived from the Assessing Fitness to Drive (AFTD) and Medical Assessment Form questions for that speciality (e.g., questions regarding the patient's cardiovascular condition will appear on the Specialist Medical Assessment form for Cardiologists).

The practitioner types are:

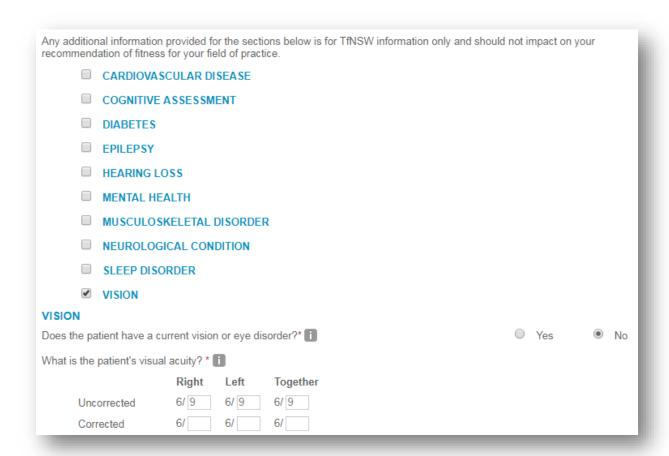
- Addiction Medicine Specialist
- Audiologist
- Cardiologist
- Consultant Neurologist
- Ear Nose Throat Specialist
- Endocrinologist
- Geriatrician
- Neurologist
- Neuropsychologist
- Psychiatrist
- Rehabilitation Specialist
- Respiratory Physician / Sleep Specialist
- Specialist Physician
- Vascular Surgeon
- Other (free text field of 40 characters)
 - The Specialist Assessment forms will display help text next to the questions to guide specialists in how to complete the question which is derived from Assessing Fitness To Drive.



- The specialist can recommend a change to the review period and also weather future reviews should be conducted by a specialist in their field.



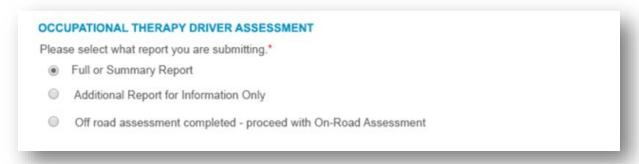
Ability to comment on other medical conditions if applicable.



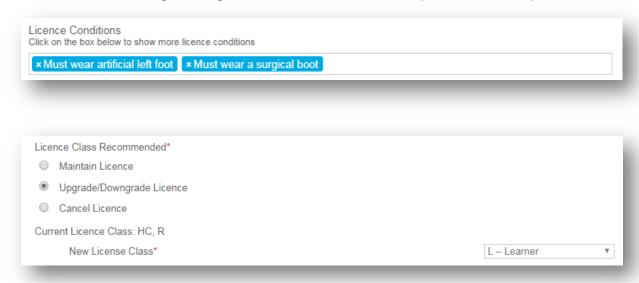
Occupational Therapist Driver Assessment

A new form has been developed for use by driver trained **Occupational Therapist** to advise Licence Review Unit of the outcome of driving assessments or to provide updates or customer progress.

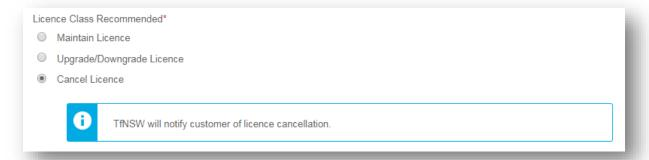
 They can provide three types of reports, Off-road only, Informational only or Full/summary On-road assessment



- Recommend licence conditions e.g. Foot controls to be operated by hand, licence class e.g. downgrade etc, remediation with specified review period

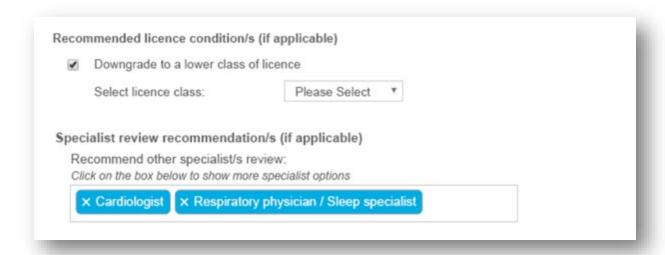


Recommend licence cancellation

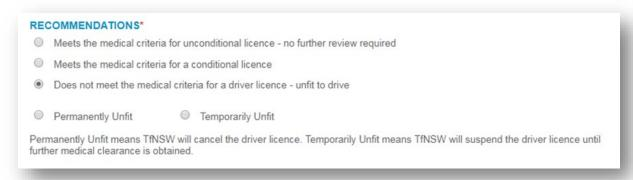


Recommendations Sections

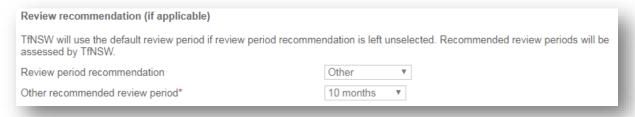
- The recommendations section will be changed to make it clearer that conditions and specialist referrals are not mandatory.



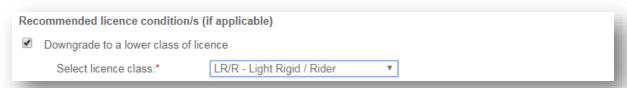
- There will also be the option to select whether the patient is permanently or temporarily unfit.
- Description of recommendation options has been simplified



Ability to recommend a change to review period (6 months)



 If downgrade is selected, the ability to now select the appropriate licence class the customer is medically fit to hold (including with or without rider licence)



Real time Response received by the doctor

 Real time response provided, advising the doctor and customer of receipt/results of assessments.

Assessment Summary

Report received by Transport for NSW and the following assessments/conditions are now required. The assessments/conditions listed below are additional to any other assessments that may have been requested already.

You will receive a letter with additional information in the post.

Specialist Assessments:

- Cardiologist
- Neurologist
- Optometrist

Other Assessments:

• Occupational Therapist Driver Assessment

Licence Conditions:

- May only drive between sunrise and sunset
- May only drive within 10km radius of home

For any enquires please contact Service NSW on 13 22 13